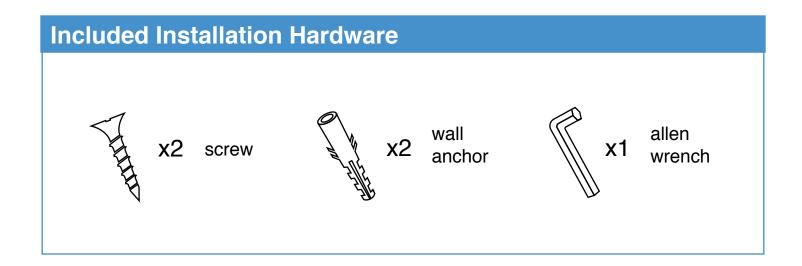
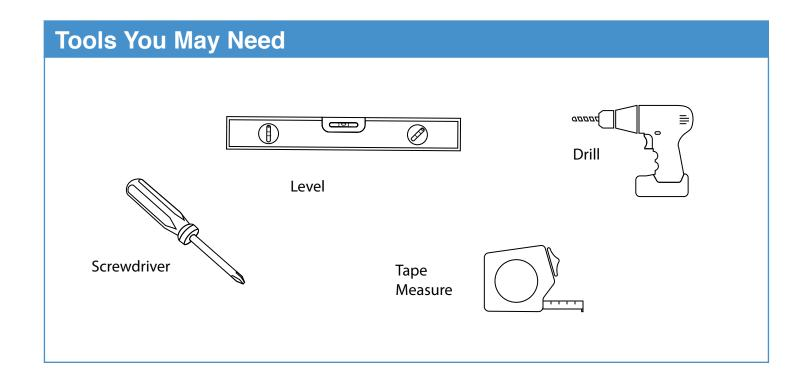
NAMEEK'S

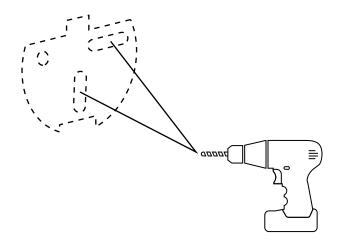
Installation Instructions

Wall Mounted Towel Ring

Following these mounting instructions with the hardware included will be more than sufficient to support wall mounted installation.





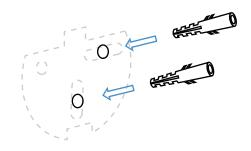


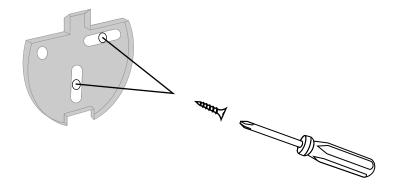
1. Drill Anchor Holes

Identify installation location. Mark mounting bracket on wall and drill holes the size of the anchors.

2. Install Anchors

Tap anchors into predrilled holes.





3. Mount Bracket

Mount bracket with screws.

4. Mount Towel Ring

Install towel ring over mounting bracket and tighten with allen wrench.

