

## Dual-mount single-bowl workstation kitchen sink K-80086-1PC

#### **Features**

- 30" (762 mm) minimum base cabinet width.
- Single bowl.
- Single faucet hole.
- 9" (229 mm) depth provides generous workspace.
- Tightly angled fabricated corners maximize bowl space.
- Two-piece colander set offers convenience while rinsing and draining (dishwasher-safe).
- Durable bamboo cutting board with silicone bumpers for added stability.
- Accessories stack and slide to enhance food prep.
- Dishwasher-safe silicone sink mat helps protect the sink as well as fragile dishes.
- Sink strainer keeps large items from passing into the drain.

#### Material

- Premium 18-gauge stainless steel.
- KOHLER stainless steel sinks resist corrosion and tarnishing. Lifetime Limited Warranty

### Installation

- Top-mount or undermount.
- Accessories slide on sink ledges when sink is top-mounted.
- Cutting board slides across countertop when sink is undermounted.

## **Recommended Products/Accessories**

K-23726 Drain treatment K-23729 Stainless steel cleaner

## **Optional Products/Accessories**

K-9000 P-Trap

## **Included Components**

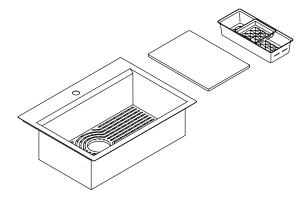
Additional Components:

21613

21614

7400

88008



# Codes/Standards

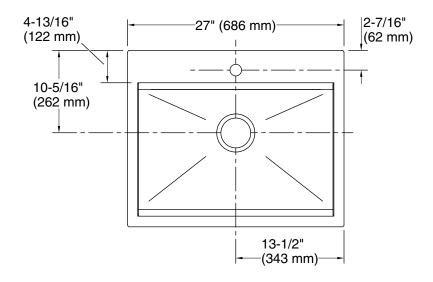
ASME A112.19.3/CSA B45.4

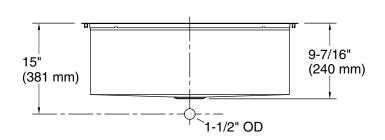
# **KOHLER® Stainless Steel Sinks**

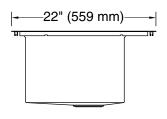
See website for detailed warranty information.



# Dual-mount single-bowl workstation kitchen sink K-80086-1PC







#### **Technical Information**

All product dimensions are nominal.

Bowl configuration: Single

Installation: Top-mount, Undermount

Min. base cabinet 30" (762 mm)

width:

Length: 24-1/4" (616 mm) Bowl area (Only):

Width: 14-15/16" (379 mm)

Bowl depth: 9-3/16" (233 mm)

Number of deck

holes:

1-7/16" (37 mm) Faucet hole(s): Drain hole: 3-5/8" (92 mm)

Top-mount/Undermount, 1381844-7, Template:

required, included

## **Notes**

Install this product according to the installation instructions.

