

11

# SMOOTH OPERATOR

#### 9100BDL BARN DOOR LOCKING SOLUTIONS

- Features locking capability without a protruding strike
- hardware design
- 6" backset for 3" overlap configuration
- Privacy and keyed functions available
- Pair with different trim options to best fit the design intent and specific project requirements.
  - Flush pulls
  - ADA pulls
  - A combination of both



9100BDL BARN DOOR LOCK WITH ADA COMPLIANT TRIM

- The concealed latching mechanism allows for clean and simple

- Ideal for use in both residential and commercial settings



# BARN DOOR LOCK: BEHIND THE SCENES





9100BDL locked with the bolt projected into the strike that sits within the door. (The strike side of door jamb is translucent to show functionality.)



LOCKED | FRONT VIEW

9100BDL locked showing a close up of the bolt projected into the strike that sits within the door. (A portion of the lock is translucent to show functionality.)

UNLOCKED | DOOR VIEW

9100BDL unlocked and sliding to open the

door. The bolt retracts into the hole in the door that is outlined by the cuff.

WATCH THE BARN DOOR VIDEO http://www.accuratelockandhardware.com/9100-barn-door-lock 11

# BARN DOOR TRIM OPTIONS



## **FLUSH PULL TRIM**

- Minimalistic recessed look
- A variety of flush pull options available with exposed or concealed fasteners (for all options click here)



## **BACK TO BACK PULLS**

- Sleek, easy-to-grab 7200P pull handles that meet accessibility requirements
- Customizable to be made in various lengths
- Pair with 7200ADA thumbturn for full ADA set

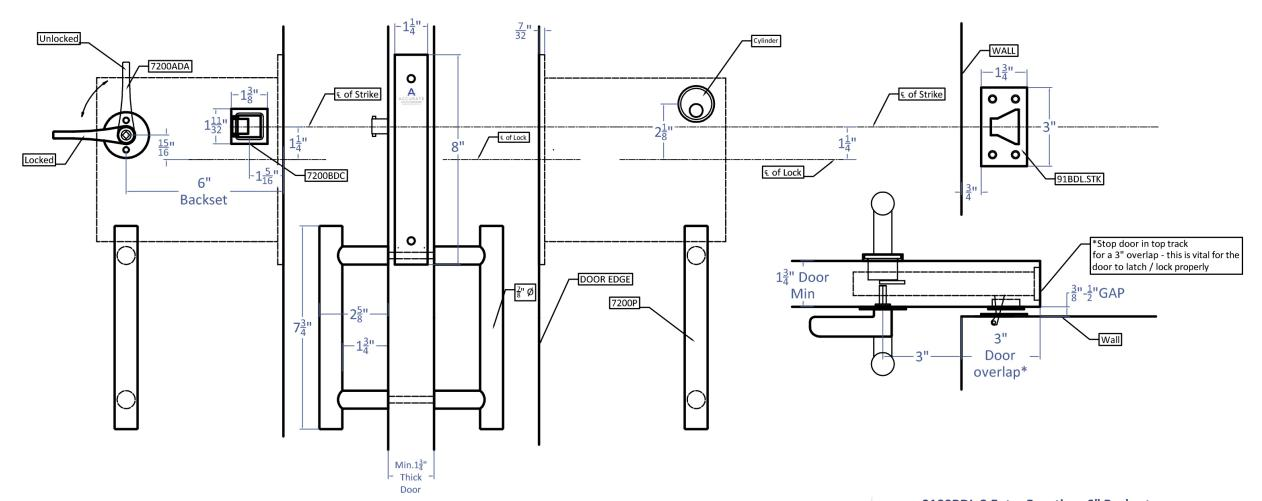


## **PULL/PUSH HANDLE COMBINATION**

- Pair recessed flush pulls on one side with a pull handle on the opposite
- Ideal for overlapping barn doors

# 9100BDL

# Barn Door Lock with Back to Back Pulls (ADA)

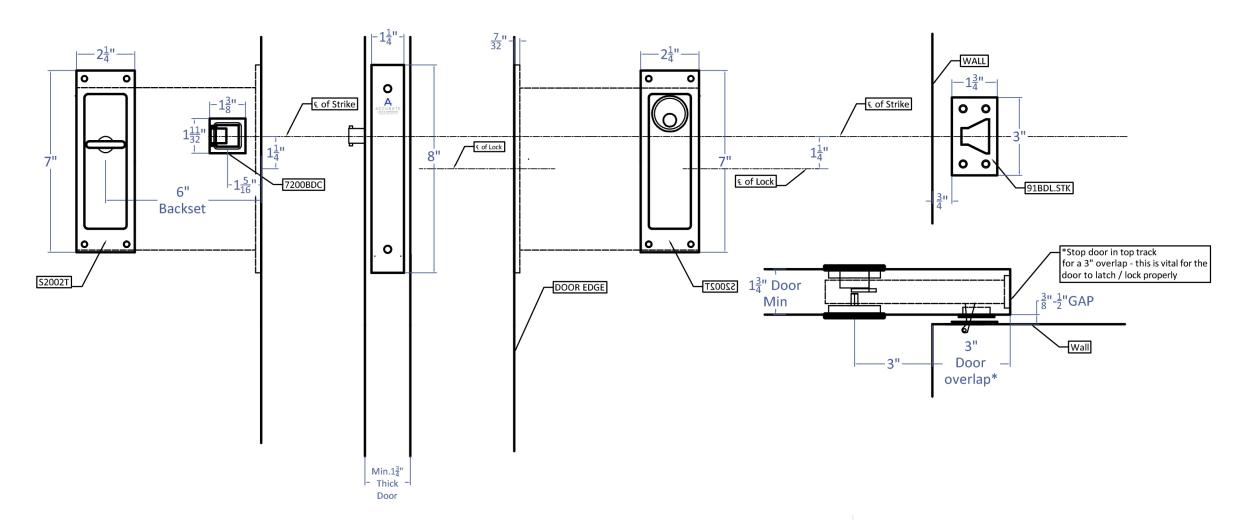


For additional specs visit: Accurate Spec Sheets

9100BDL-3 Entry Function, 6" Backset with 7200P ADA Compliant Pulls

# 9100BDL

# Barn Door Lock with Flush Pull Trim

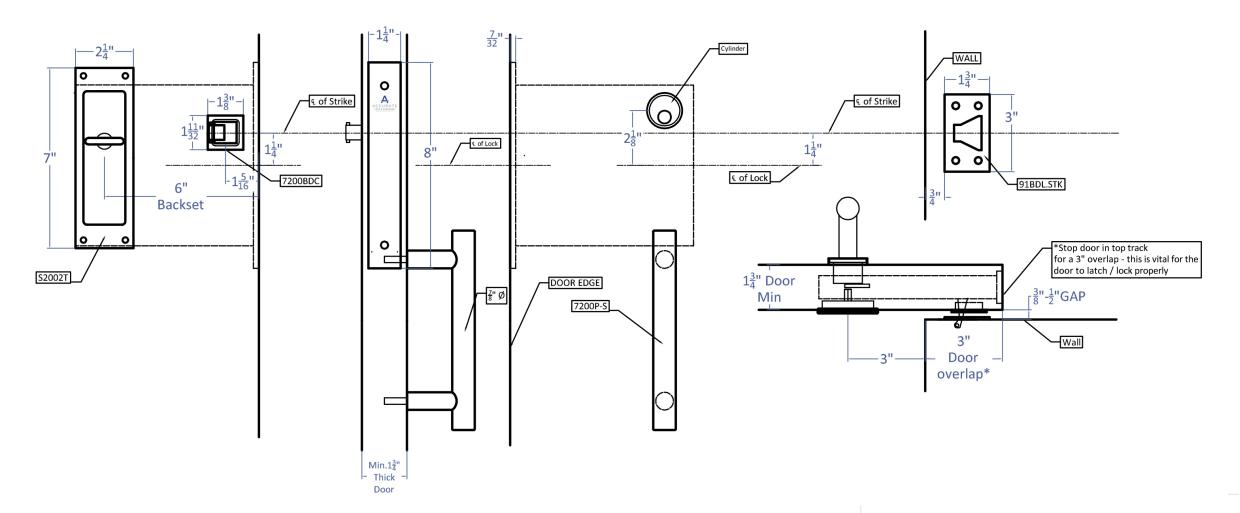


For additional specs visit: Accurate Spec Sheets

9100BDL-3 Entry Function, 6" Backset with S2002C x S2002T Flush Pulls

# 9100BDL

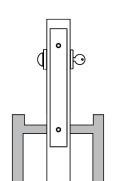
# Barn Door Lock with Combination Trim



For additional specs visit: Accurate Spec Sheets

9100BDL-3 Entry Function, 6" Backset with 7200P ADA Compliant Pull and S2002T Flush Pull

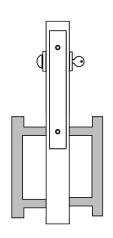
# 9100BDL FUNCTIONS



11

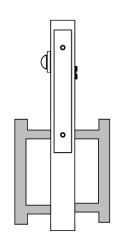
#### 9100BDL-3 ENTRY

Deadbolt by key outside or turn piece inside.



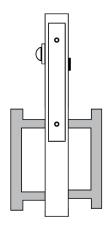
### 9100BDL-3ST CLASSROOM DEADLOCK

Turn piece inside will only retract deadbolt.



#### 9100BDL-5 PRIVACY

Deadbolt by emergency release outside, turn piece inside.



## 9100BDL-5i PRIVACY SET WITH INDICATOR

Deadbolt by emergency release outside, turn piece inside.

**Note:** Shown here with back to back pulls. Other trim options available in these functions.

11 | 10 | 9 | 8 | 7 | 6 | 5 | 4 | 3 | 2 |

#### | 10 | 9 | 8 | 7 | 6 | 5 | 4 | 3 | 2

# HOW TO SPECIFY

#### **HOW TO DETERMINE BARN DOOR HANDING**

1. Start on the outside of the opening

11

- 2. On what side of the opening is the barn door installed?
- 3. In what direction does the door slide open?



## **FINISHES**

GROUP 1: US4, US4NL, US32D\*, US26D

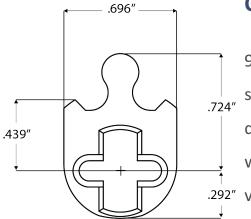
**GROUP 2:** US3, US3NL, US26, US32\*, US9\*, US10\*, US10B,

US14, US15, US19

GROUP 3: BN, BB, TN, TB, DURO, ESN, US15A, US5

\* Trim options may not be available in US32D, US32, US9, or US10 finish. Please call for assistance.

To view example of finishes visit: Accurate Finishes.



### **CYLINDERS & KEYING**

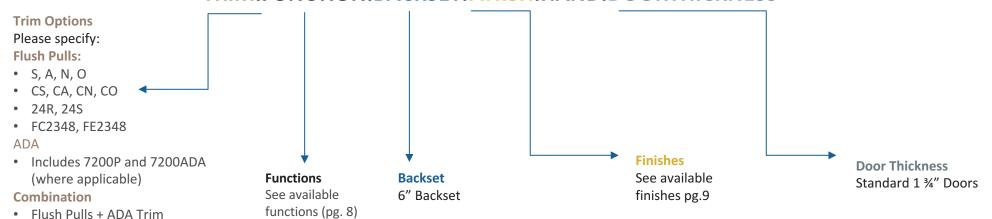
9100BDL Barn Door Locks accept any
standard American mortise cylinder. For
details on required cams and compatibility
with other manufacturers' cylinders, please
visit: Accurate Support

11 | 10 | 9 | 8 | 7 | 6 | 5 | 4 | 3 | 2 | 1

11

# **HOW TO SPECIFY**

## TRIM.FUNCTION.BACKSET.FINISH.HAND.DOORTHICKNESS



### **EXAMPLES**

Barn Door Lock | Privacy | Flush Pull Trim E.g. S2002.9100BDL-5.6.US3NL.RH.134

(includes 7200P pulls)

Barn Door Lock | Classroom Deadlock | ADA Trim E.g. ADA.9100BDL-3ST.6.US10B.LH.134

Barn Door Lock | Entry | Combo Trim E.g. CS2002/7200ADA.9100BDL-5.6.US4.RH.134

11

| 10 | 9 | 8 | 7 | 6 | 5 | 4 | 3 | 2 | 1

# ACCURATE LOCK & HARDWARE MANUFACTURERS OF CUSTOM LOCKS AND ARCHITECTURAL HARDWARE

1 Annie Place | Stamford, CT 06902

**P:** 203.348.8865 **F:** 203.348.5234

E: sales@accuratelockandhardware.com

www.accuratelockandhardware.com

# AMERICAN CRAFTE - SINCE 1972 -

11 | 10 | 9 | 8 | 7 | 6 | 5 | 4 | 3 | 2 |